

## Aimes® Deck-Mount Tub Filler Trim with Handshower

#### **FEATURES**

- Lever handles
- Includes handshower
- For use with the Deck-Mount Tub Filler Valve with Handshower (TB2F)

#### **COLORS/FINISHES**

- #CP Polished Chrome
- #BN Brushed Nickel
- #PN Polished Nickel



#### CODES/STANDARDS

- Meets or exceeds ASME A112.18.1/CSA B125.1
- Certifications: IAPMO(cUPC), State of Massachusetts, and others
- Code Compliance: UPC, IPC, NSPC, NPC Canada, and others



#### PRODUCT SPECIFICATION

The Deck-mount tub filler trim shall have lever handles. Product shall include handshower. The handshower shall have a maximum flow rate of 2.5 gpm (9.5 lpm). Product requires TB2F valve, sold separately. Product shall be TOTO Model TB626S1# \_\_\_\_\_.

# Aimes® Deck-Mount Tub Filler Trim with Handshower

#### **SPECIFICATIONS**

Warranty Lifetime Limited Warranty

(Residential Use)

One Year (Commercial Use)

Shipping Weight 9.4 lbs.

Shipping Dimensions 25-1/2"L x 14-1/4"W x

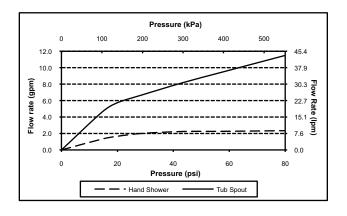
3-3/4"H

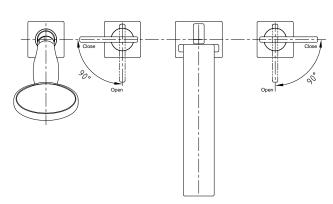
### **INSTALLATION NOTES**

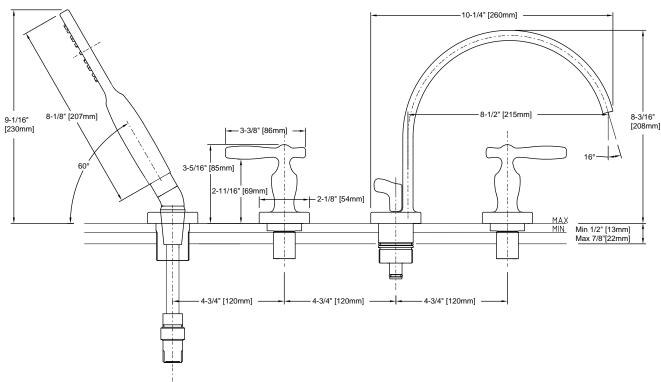
VALVE REQUIRED:

Deck-Mount Tub Filler Valve with Handshower model

TB2F sold separately.







TOTO®

These dimensions and specifications are subject to change without notice