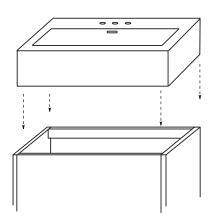


MODEL: 051618 NEO-CLASSIC COLLECTION

NOTE: For installing Ceramic Sinktop.

STEP 1: Place adhesive around top of cabinet. See Figure 1.

Figure 1.



STEP 2: Place a generous portion of plumbers' putty under drain cap and insert whole drain body inside the bowl and through the countertop.

(There may be a small beveled rubber washer packaged with your drain, please discard this and use plumbers' putty instead.)

See Figure 2.

STEP 3: From under the drain, insert the think rubber washer and screw on and tighten the metal nut. Remove excess plumbers' putty. See Figure 3.

Figure 2.

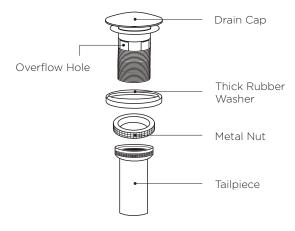
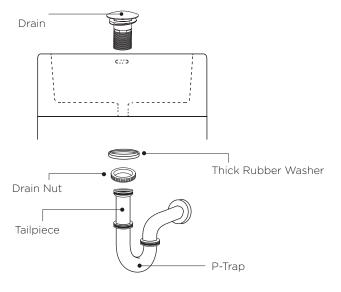


Figure 3.



STEP 4: Attach p-trap to tailpiece.