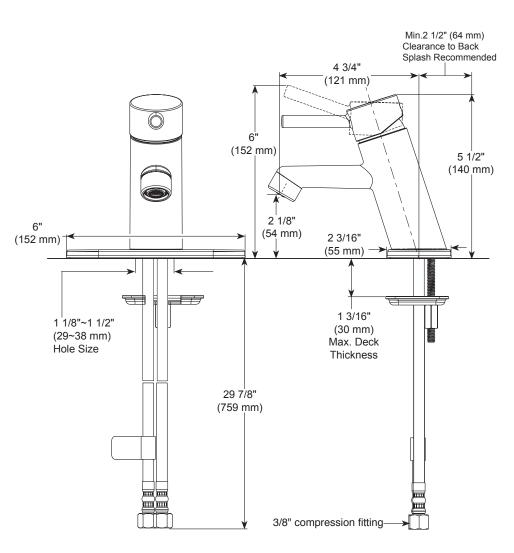
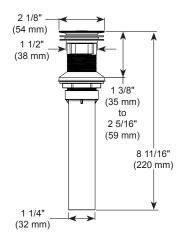
PEERLESS

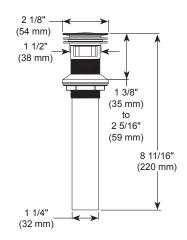
P1547LF▲ P1547LF-M-0.5 P1547LF-M




RP101775▲ 50/50 Push Pop-Up



RP101776 Metal Push Pop-Up





BATHROOM FAUCET:

- Precept[™] Collection
- Single Handle Deck Mount
- 1 or 3 Hole Sink Applications

STANDARD SPECIFICATIONS:

- Maximum 1.0 gpm @ 60 psi, 3.8 L/min @ 414 kPa (P1547LF▲ & P1547LF-M)
- Maximum 0.5 gpm @ 60 psi, 1.9 L/min @ 414 kPa (P1547LF-M-0.5)
- One or three hole mount (escutcheon optional, included)
- Ceramic cartridge
- Red/Blue indicator markings
- Polymer braided flexible supply hose with 3/8" compression fitting - 29 7/8" (759 mm) long
- Models have 50/50 push pop-up
- Models with suffix "M" have metal push pop-up

WARRANTY:

 Parts and Finish - Lifetime limited warranty; or for commercial purchasers, 10 years for multi-family residential (apartments and condominiums) and 5 years for all other commercial uses, in each case from the date of purchase.



COMPLIES WITH:

- ASME A112.18.1 / CSA B125.1
- ASME A112.18.2 / CSA B125.2
- EPA WaterSense[®] Applies to P1547LF▲ and P1547-M only Indicates compliance to
- ICC/ANSI A117.1

▲ Designate proper finish suffix PSP-L-P1547LF Rev. A